

Knights

Full year results

For the year ended 30 April 2023

A resilient performance against a challenging backdrop

Company disclaimer

These presentation slides (the "Slides" have been issued by Knights Group Holdings plc (the "company").

The Slides have been prepared by and are the sole responsibility of the Company, Although all reasonable care has been taken to ensure that the facts stated in the Slides and accompanying verbal presentation are true and accurate to the best knowledge, information and belief of the directors' of the Company (the "Directors") and the opinions expressed are fair and reasonable, no representation, undertaking or warranty is made or given, in either case, expressly or implicitly, by the Company or any of its subsidiaries or Numis Securities Limited ("Numis") any of their respective shareholders, directors, officers, employees, advisers or agents as to the accuracy, fairness, reliability or completeness of the information or opinions contained in the Slides or the accompanying verbal presentation or as to the reasonableness of any assumptions on which any of the same is based or the use of any of the same. Accordingly, no such person will be liable for any direct, indirect or consequential loss or damage suffered by any person resulting from the use of the information or opinions contained herein (which should not be relied upon), or for any opinions expressed by any such person, or any errors, omissions or misstatements made by any of them, save in the event of fraud or wilful default. Prospective investors are encouraged to obtain separate and independent verification of information or opinions expressed by any such person.

The Slides have not been approved by an authorised person for the purposes of section 21 of the Financial Services and Markets Act 2000 (as amended) ("FSMA"). In the United Kingdom, the Slides are exempt from the general restriction in section 21 of FSMA on the communication of invitations or inducements to engage in investment activity pursuant to the Financial Services and Markets Act 2000 (Financial Promotion) Order 2005 (Pinancial Formotion Order) (b) persons who fall within the meaning of article 19(5) of the Financial Promotion Order); (b) persons who fall within article 49 of the Financial Promotion Order (high net worth companies, unincorporated associations, or partnerships or the trustees of high value trusts), or (c) other persons who have professional experience in matters relating to investments and to whom the Slides and accompanying verbal presentation may otherwise be lawfully communicated (all such persons together being referred to as "Relevant Persons"). By attending the presentation of the Slides, you represent and warrant that you are a Relevant Person. The Control of the Slides is only available to Relevant Persons, and is not to be disclosed to any other person of any other person that on thave professional experience in matters in relation to investments, and should not be used for any other person who receives the Slides should not rely or act upon them. Any investment or investment activity or controlled activity to which the Slides relates is available only to such Relevant Persons and will be engaged in only with such Relevant Persons. Reliance on the communications set out in the Slides of engaging in any investment activity may expose an individual to a significant risk of losing all of the property invested or of incurring additional liability. Any individual who is in any doubt about the investment to which the Slides relates should consult an authorised person specialising in advising on investments of the kind referred to in the Slides.

The distribution of the Slides in other jurisdictions may be restricted by law and persons into whose possession the Slides come should inform themselves about, and observe, any such restrictions. Any failure to comply with these restrictions may constitute a violation of the laws of any such other jurisdictions. The Slides are not for distribution outside the United Kingdom and, in particular, the Slides or any copy of them should not be distributed, published, reproduced or otherwise made available in whole or in part by recipients to any other person, directly or indirectly, by any means (including electronic transission) either to persons with addresses in Canada, Australia, Japan, the Republic of South Africa and the Republic of Ireland or to persons with an address in the United States, its territories or possessions or to any citizens, nationals or residents thereof, or to any corporation, partnership or other entity created or organised under the laws thereof, or any other country outside the United Kingdom where such distribution may lead to a breach of any legal or regulatory requirement. Any such distribution could result in a violation of Canadian, Australian, Japanese, United States, South African or the Republic of Ireland law.

By attending the presentation and/or accepting the Slides, you agree to keep permanently confidential the information contained herein or sent herewith or made available in connection to with further enquiries unless and until it comes into the public domain through no fault of your own and the Slides are being supplied solely for your information. The Slides may not be copied, reproduced or distributed, in whole or in part, to others or published at any time without the prior written consent of the Company, Numis nor its advisers, nor its representatives accept any liability whatsoever for any loss howsoever arising, directly or indirectly, from use of the Slides or its contents or otherwise arising in connection therewith.

The information and opinions contained in the Slides and accompanying verbal presentation are provided as at the date of this presentation and are subject to change without notice. Save as otherwise expressly agreed, none of the above should be treated as imposing any obligation to update or correct any inaccuracy contained herein or be otherwise liable to you or any other person in respect of any such information. In particular, and without limitation, nothing in the Slides and accompanying verbal presentation should be relied on for any purpose.

The Sides and the accompanying verbal presentation contain certain forward-looking statements and projections. These statements relate to future events or future performance and reflect the Director's and management's expectations regarding the Company's growth, results of operations, performance and business prospects and opportunities. Such forward-looking statements reflect the Directors and management's current beliefs and are based on information currently available to the Directors and management involve known and unknown risks, uncertainties and other important factors beyond the control of the Company, the Directors or management that could cause actual performance or achievements or other expectations expressed to be materially different from such forward-looking statements. No assurance, however, can be given that the expectations will be achieved. While the Company makes these forward-looking statements in good faith, neither the Company, nor its Directors and management, can guarantee that the anticipated future results will be achieved and accordingly, you should not rely on any forward-looking statements and the Company accepts no obligation to disseminate any updates or revisions to such forward-looking statements.

Numis is the Company's Nominated Adviser and is advising the Company and no one else and will not be responsible to anyone other than the Company for providing the protections afforded to customers of Numis. Any other person should seek their own independent legal, investment and tax advice as they see fit. Numis' responsibilities as the Company's Nominated Adviser under the AIM Rules will be owed solely to London Stock Exchange plc and not to the Company, to any of its Directors or any other person in respect of a decision to subscribe for or acquire shares or other securities in the Company. Numis has not authorised the contents of, or any part of, the Slides for the purposes of section 21 of FSMA and no representation or warranty, express or implied, is made as to any of the Slides contents.

By agreeing to receive the Slides and continuing to attend the presentation to which they relate you: (i) represent and warrant that you are a Relevant Person and (ii) agree to the foregoing (including, without limitation, that the liability of the Company or Numis and their respective directors, officers, employees, agents and advisors shall be limited in the manner described above.

IF YOU ARE NOT A RELEVANT PERSON OR DO NOT AGREE WITH THE FOREGOING, PLEASE IDENTIFY YOURSELF IMMEDIATELY.

A resilient and diversified platform

One of the largest legal and professional services groups outside London

Well balanced across services and sectors

A full suite of services strengthened by sector specialisms and non-legal services (% of total revenues)

Integrar	CL Medilaw
5%	8%
Private Wealth	Real Estate
16%	29%
Employment	Residential Property
5%	7%
Corporate & Commercial 14%	Dispute Resolution 16%
1 70	1070



A diversified local, national and international client base **Top 50** c£3.5k grown by BREEDON Hanson average matter 23% in size FY23(2) schuh HSBC easvJet Over No client over 22.000 £3m >350 clients with clients top 10 <9% revenue >£50k

A premium provider with a regional cost base

offices nationally

1.077 average FTE fee earners

Birmingham Brighton Bristol Cheltenham Chester Crawley

Exeter

Leeds Leicester Lincoln Kinas Hill Manchester

Newburv Nottingham

Wilmslow Portsmouth York Sheffield Southampton Stoke

Teeside

Weybridge

Commercial mindset and cultural integration driven by strong operational management

> Lock up1: 87 days

Debtor days: 30 days

12 Client Services **Directors**

Group **CSD** appointed COO

Group M&A

Director appointed

Track record of profitable, cash generative growth



^{*} The consensus is the average of forecasts collated from 5 research analysts in the period January to May 2023. The figures are not based on, nor do they represent, Knights' own opinions, estimates or forecasts and are compiled and published without endorsement or verification by Knights.

Better positioned for growth

Prior headwinds diminishing

Clear building blocks for organic growth

Benefits of scale

Recent acquisitions performing well

Favourable backdrop for recruitment and acquisitions

Full year overview ¹ – key financials

+13%
(organic decline of 0.1%)
To
£142.1m
(FY 2022: £125.6m)

Underlying PBT²
+19%

To
£21.6m
(FY 2022: £18.1m)

Underlying EPS²
+17%

At
20.20p
(FY 2022: 17.23p)

£29.2m
after c£11.4m of acquisition consideration

(FY 2022: £28.9m)

Underlying Cash Conversion

117%

(FY 2022: 109%)

Period End Lockup³:

87 days

Debtor days WIP days

30 57
(FY 2022: 86 days)

⁽¹⁾ Total Group results (including HPL which was disposed of in the period and contributed revenue of £0.7m and underlying PBT loss of £0.1m)

⁽²⁾ A full reconciliation of the underlying figures is provided on slides 27-28

⁽³⁾ Lock up excludes the impact of acquisitions in the last quarter, as well as clinical negligence and ground rents WIP, which operate mainly on a conditional fee arrangement

Robust financial performance

Summary income statement (£'000)

	30 April 2023	30 April 2022
Revenue	142,080	125,604
Revenue Growth	13%	22%
Other operating income	6,718	1,270
Staff costs ⁽¹⁾	(88,412)	(76,863)
Other operating charges ⁽²⁾	(26,539)	(22,077)
Impairment of trade receivables and contract assets	(468)	(498)
Underlying EBITDA	33,379	27,436
Depreciation and amortisation charges (excluding amortisation on acquired intangibles)	(8,175)	(6,963)
Underlying finance charges	(3,661)	(2,364)
Underlying finance income	52	22
Underlying profit before tax ⁽³⁾	21,595	18,131
Underlying PBT margin	15.2%	14.4%

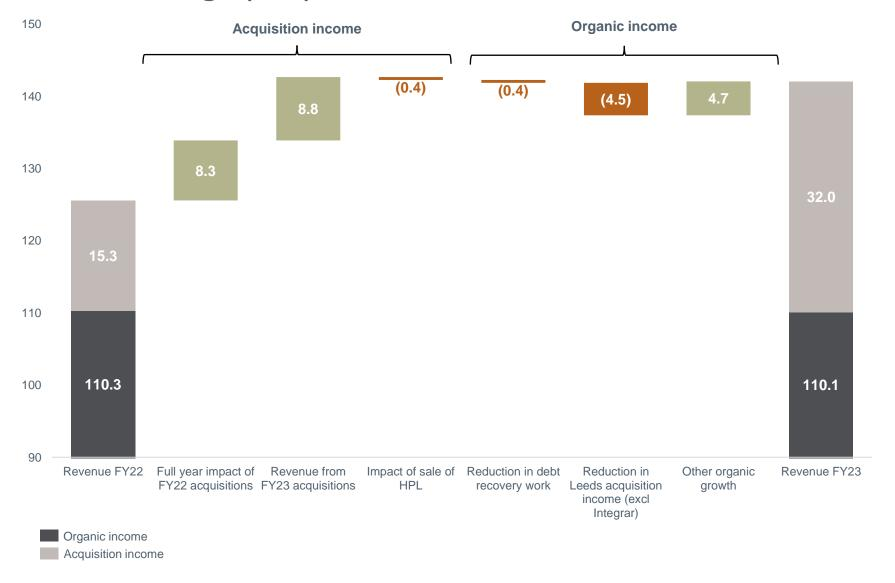
- £16.5m of revenue growth, predominantly due to acquisitions completed in FY22/23
- Gross margin decreased to 48.5% (FY22: 49.3%) reflecting continued recruitment (17 new partner and senior associate recruits in H2)
- Operational staff cost at 10.7% of revenue (FY22: 10.5%)
- Total staff cost at 62.2% of revenue (FY22: 61.2%)
- Increase in other income relates to an increase in interest earned due to normalisation of interest rates
- Other costs in line with expectation, albeit increasing to 18.7% of revenue, from 17.6% in FY22 due to increases in BD and travel costs as cost base normalises post pandemic
- Finance charges increased due rising interest rates

⁽¹⁾ Excludes one-off share based payment charge

⁽²⁾ Excludes non-recurring costs

⁽³⁾ Underlying PBT excludes amortisation of acquired intangibles, one-off transaction costs relating to acquisitions made during the year, restructuring costs, and recognition of onerous leases. It also excludes share based payments for one off share awards along with contingent consideration payments required to be reflected through the Statement of Comprehensive Income as remuneration under IFRS accounting conventions

Revenue bridge (£'m)



Significant increase in underlying PBT

underlying

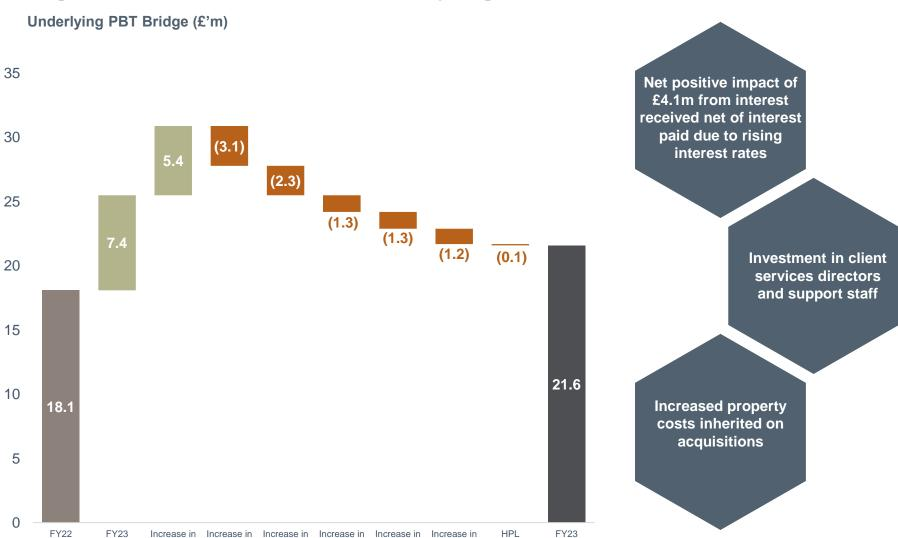
PBT

gross profit

increase in other income overheads support staff

costs

costs



Knights | Full year results

property finance costs depreciation

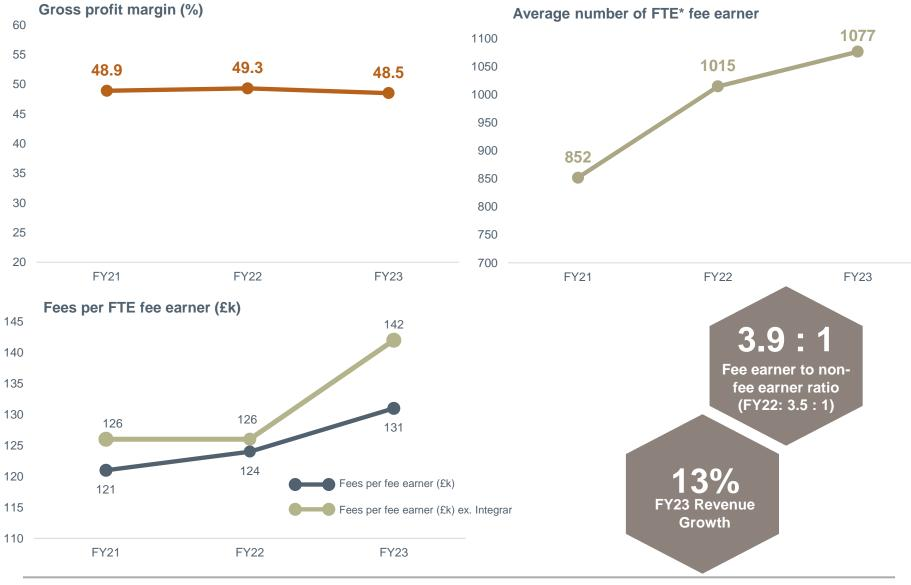
underlying

PBT

underlying

PBT

Key Performance Indicators



Summary cash flows

£'000	30 April 2023	30 April 2022
Underlying profit before tax	21,595	18,131
Depreciation & amortisation	8,175	6,963
Change in working capital	(4,458)	(2,985)
Net finance charges	3,609	2,068
Cash outflow for IFRS 16 leases	(6,728)	(5,302)
Movement in provisions & other sundry items	510	883
Cash generated by underlying operations (pre tax)	22,703	19,758
Tax paid	(2,424)	(4,095)
Net cash generated by operating activities	20,279	15,663
Underlying profit after tax	17,291	14,422
Cash Conversion	117%	109%

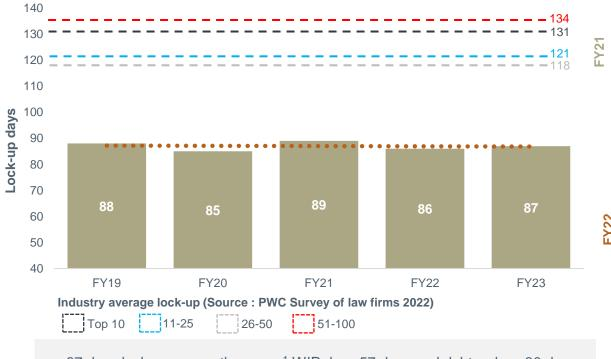


Benefited from a £1.8m corporation tax debtor in FY22. Excluding this, cash conversion for FY23 would be 107%



Industry leading working capital

Group lockup days* continues to progress



- 87 days lock up across the group¹ WIP days 57 days and debtor days 30 days, remains broadly in line with our target of 90 days and is significantly ahead of the industry average.
- Debtor days of just 30 (FY22: 31)
- Acquisition lockup improved, reflecting culture of strong financial management, corporate model and robust systems on integration

Progress reducing lockup days of acquisitions At At acquisition 30 April 23 105 days 84 days **OTB** EVELING 119 days MUNDAYS. 86 days 197 days 109 days) Keebles 151 days 73 days 169 days 82 days 215 days 131 days CoffinMew 213 days 160 days

Knights | Full year results

FY23

Excludes acquisitions in the last quarter of FY23, clinical negligence, insolvency and ground rents as these teams work on a different lock up profile

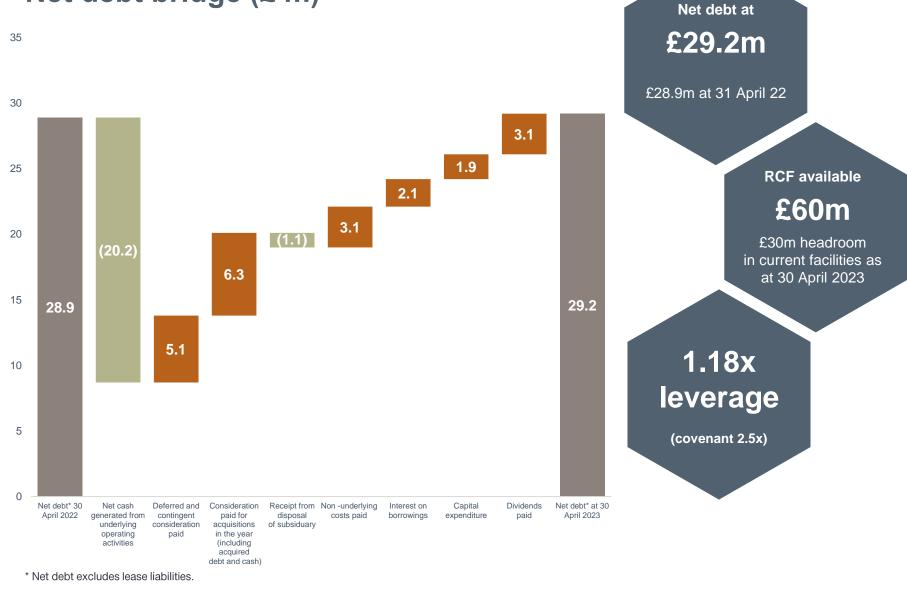
Balance sheet & liquidity

Summary balance sheet

£'000	30 April 2023	30 April 2022
Goodwill & other intangibles	88,021	82,172
Right of use asset	38,200	40,663
Property, plant and equipment & other assets	10,004	10,240
Finance lease receivables	1,671	1,091
Non current assets	137,896	134,166
Trade & other receivables	69,454	65,901
Trade & other payables	(21,050)	(21,599)
Working capital	48,404	44,302
Net debt	(29,220)	(28,926)
Deferred consideration	(4,849)	(3,631)
Other net liabilities	(14,508)	(13,724)
Finance leases (IFRS 16)	(44,916)	(46,528)
Other liabilities	(93,493)	(92,809)
Net assets	92,807	85,659

- Increase in finance lease receivables due to further sub-letting excess office space inherited on acquisitions.
- Increased trade and other receivables reflecting increase in clinical negligence work in progress due to strong growth in this area and ongoing court delays.
- Net debt at £29.2m, after £11.4m of acquisition related costs in the period.
- Increase in deferred consideration due to recent acquisitions

Net debt bridge (£'m)



Better positioned for growth



- Clear building blocks for organic growth
- 3 Benefits of scale
- 4 Recent acquisitions performing well
- Favourable backdrop for recruitment and acquisitions



Headwinds have diminished significantly

A confluence of challenges in FY23:

Higher than expected initial churn from Leeds, post-acquisition

A 'hot' market for talent increased churn

Transition back to the office post COVID-19

Followed by macroeconomic uncertainty / mini-budget and impact on business confidence

An improving picture in FY24:

Leeds now stabilised and growing

Strong early recruitment

Majority of people now back in the office

Macroeconomic uncertainty providing opportunities to acquire talent / firms

Six building blocks for organic growth

Price increases from 1 May 2023

- 9% across 80% of revenue

Increase in partners and senior associates

- 12 hired in FY24 with a good pipeline

Large corporate wins





EuroFinance 7



- traction with European roadshows

Land and expand

 driving growth in new locations e.g. Bristol, Newcastle, Brighton

Resilience in diversity

- momentum in non-cyclical Private Wealth & Medilaw

Doing more for bigger clients

- top 50 grown 23% in FY231

Underpins confidence in return to organic growth in FY24

Enhancing productivity

Expanded and more experienced operational management team

- 2 additional CSDs since the beginning of the year; group now 14 strong including COO and M&A Director
- Average tenure of 3 years, 6 with over 5 years with Knights
- Driving and implementing operational excellence, commercial mindset and cultural integration

Return to the office

- Now 70% occupancy vs 85% pre Covid
- Expect productivity improvements to continue to come through
- Enhanced morale
- 17 colleagues returned to Knights since
 1 May 2022

Added two new executive roles

- COO brings together operational and client service teams supporting greater alignment and enhanced performance
- Appointed an M&A
 Director to maximise organic growth from newly acquired businesses

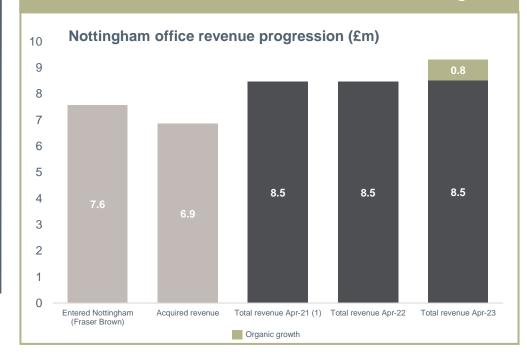
Recent acquisitions performing well

Carefully considered acquisitions for further organic growth:

- South Yorkshire, the North East and the East of England
 - Keebles, Archers, Langleys
- · South and South West
 - Meade King, Coffin Mew
- Post period end in North East and West
 - · St James Law, Baines Wilson
- All integrating well and performing as expected
- No unexpected attrition of talent or clients
- Significantly strengthens brand presence and reputation across the North and Yorkshire, with a total of 10 offices in the region
- Strong platform for recruitment and potential bolt-ons

Case Study - Nottingham

- Acquired in March 2020
- 95% of acquired revenues retained
- Low churn
- Fully integrated delivering 10% organic growth in FY23 from new recruits and collaborative working



Favourable backdrop for recruitment and acquisitions

Knights a more attractive model for talent in an uncertain environment

- Heightened awareness of Knights' model and collaborative culture due to national scale
- Concerns of financial risk underpins waning interest in equity partnership model
- Knights offers certainty of the same or improved salary without the financial risk
- Expected to lead to more partners coming over to Knights

Increased pressure on firms to be part of a larger platform

- More firms seeking financial security of being part of a large group
- Cost pressures mounting e.g. professional indemnity insurance premiums, regulatory compliance & investment in technology
- Means better valuations for acquisitions St James' Square in Newcastle 0.73x revenue; Baines Wilson in Carlisle 0.9x revenue ex property
- Selective approach to assess all opportunities

Opportunities to hire and acquire at better value

ESG

- Knights' strategic ESG programme includes a framework of KPIs and goals which are continuously kept under review
- During the year we have made good progress against commitments and added new objectives
- New targets have been developed targeting net-zero across our value chain by 2050
- We are seeing see increasing momentum in our work within our communities through the 4 Our Community initiative
- These help Knights deliver for our people and communities which are a vital part, not only of our ongoing efforts to modernise our business, but also how we integrate acquisitions

ESG PILLARS

Managing our business for the long term

66% of employees are

female

BOARD COMPOSITION

Gender diversity 60% Ethnic diversity 20%

Caring for our people and communities

Employee NPS +20

(FY22: +24)

Client NPS +64

(FY22: +72)

Staff churn*: 18%

Looking after the environment

Paper usage: 30% lower than

peer group

Hazardous Waste: 0kg

Recycled/energy recovery: 100%

Carbon usage ratio: 0.59

Summary & current trading



Solid start to the new financial year; macro headwinds generally offset by resilience in diversity and increased interest income



Quality organic growth and productivity drive gaining momentum



Positive talent acquisition trends and improving retention rate



Considered approach to acquisitions with more favourable valuations; retaining significant headroom in facilities



Model increasingly attractive in the current economic environment



Confident in strategy delivering profitable growth and a return to organic growth in the current financial year







Deferred and Contingent consideration

	Deferred consideration (£'000)	Contingent consideration (£'000)	Total (£'000)
Accrued at 30 April 2023	4,849	2,404	7,253
Payable at 30 April 2023:			
FY24	2,376	3,810	6,186
FY25	2,376	2,381	4,757
FY26	167	1,008	1,175
Total	4,919	7,199	12,118
Non Underlying P&L charge :			
FY24	54	2,393	2,447
FY25	15	2,084	2,099
FY26	1	318	319
Total	70	4,795	4,865

Acquisitions post year end add cash outlays as follows: FY24 £2.9m; FY25 £1.0m; FY26 £0.9m; FY27 £0.3m.

Organic growth calculation

£'000	30 April 2023	30 April 2022
Income pre FY 22 / HY 23 acquisitions	110,167	110,329
FY 22 acquisition income	22,455	14,169
FY 23 acquisition income	8,764	-
HPL (Disposed of)	694	1,106
Total reported income	142,080	125,604
Organic movement		
£'000	(162)	
%	(0.1%)	

Organic growth excludes income growth from acquisitions in the year of their acquisition, and for the first full financial year following acquisition, based on the fees generated by the individuals joining the Group from the acquired entity

Recruitment of individuals into the acquired offices post acquisition is treated as part of the organic growth of the business

Reconciliation of fee earner numbers

Opening FTE at 1 May 2022	978
Acquisition starters (net of any FY22 and FY23 acquisition levers)	76
Re-classification / internal transfer to support teams	(21)
Net organic movement	37
FTE at 30 April 2023	1,070

Reconciliation of underlying to statutory measures – PBT

Underlying profit before tax (£'000)

	30 April 2023	30 April 2022
Profit before tax	11,529	1,056
Amortisation on acquired intangibles	3,441	3,815
Non-underlying operating costs	6,791	13,260
Non-underlying gains on disposal	(318)	-
Non-underlying finance costs	152	-
Underlying profit before tax	21,595	18,131

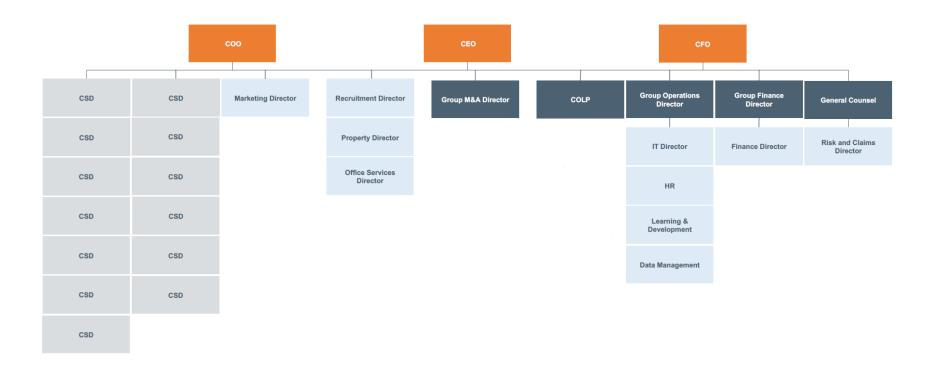
FY23 non underlying operating costs includes £4,436k relating to contingent consideration on acquisitions (FY22 £6,267k)

Reconciliation of underlying to statutory measures – PAT and EPS

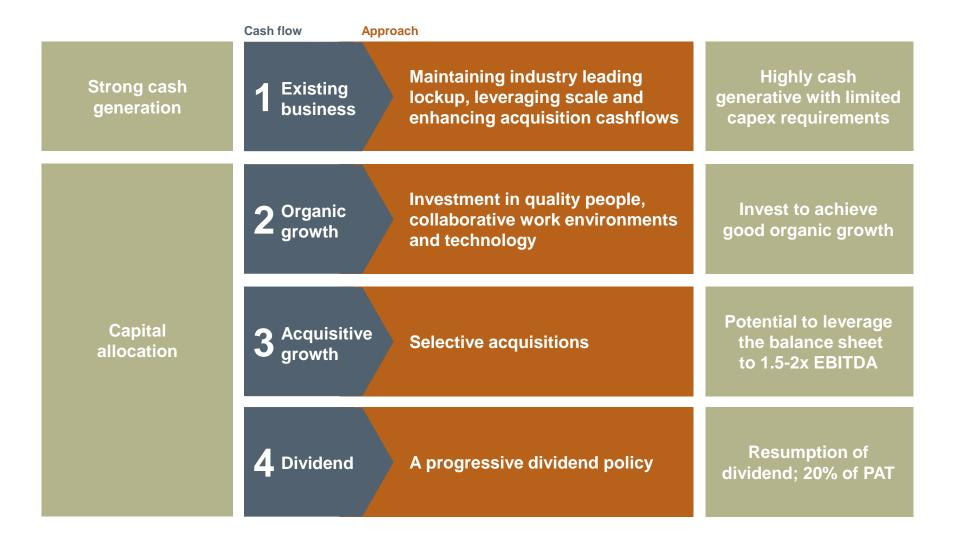
Underlying profit after tax (£'000) / Underlying earnings per share (pence)

	30 April 2023	30 April 2022
Profit after tax	7,944	(2,531)
Amortisation on acquisition related intangibles	3,441	3,815
Non-underlying operating costs	6,625	13,260
Tax in respect of the above	(1,129)	(1,869)
Non-underlying tax charge	410	1,747
Underlying profit after tax	17,291	14,422
Underlying earnings per share	Pence	Pence
Basic underlying earnings per share	20.20	17.23
Diluted underlying earnings per share	20.00	17.14

Leadership team



Capital allocation



Guidance

Revenue	Full year impact of FY23 acquisitions FY24 acquisitions of Baines Wilson and St James Law from June 2023 (applying normal 80% expected churn) Organic increase - based on 9% price increase applied to c70% of matters 17 recruits in H2 FY23 assume generate additional income at c£131k per fee earner in H2 FY24
Interest income	Increase expected in FY24. Average interest rate across FY23 was c2.7%; increase in line with markets rates (net of interest paid to clients)
Staff costs	Fee earner costs - to maintain at a similar % of income as we continue to recruit Support staff costs - maintain similar % of revenue to FY23 as we continue to recruit at senior CSD level
Other costs	Expect other costs to leverage by c.0.5% due to expected savings (Organic savings higher than this but offset by time to align all contracts from recent acquisitions)
Finance costs	Prorate increase due to increases in interest rates. Borrowings at similar level to FY23
Depreciation	Similar % of revenue as FY23
Tax	Assume 26.5% (1.5% over standard 25%) due to disallowables etc
Number of shares	As at the year-end 85,813,976 shares in issue plus unexercised options of 878,031
Capital expenditure	Run rate spend on IT etc of c.£2m; Property refurbishments on acquired offices c.£5m
Acquisitions	Payment of deferred and contingent consideration on FY23 and prior acquisitions £6.3m FY24 cash impact of acquisitions in year £2.9m
Dividend	Final FY23 dividend of £2.1m payable in September 2023; Interim dividend to be paid Jan 24 approximately one third of total dividend of c 20% underlying PAT

Knights

Thank you

Knights

Registered Office
The Brampton
Newcastle-Under-Lyme
Staffordshire
ST5 0QW
Tel: 0344 371 2562